



Higher than you think? Prevalence of learning disabilities amongst clients' attending Saint Mary's Sexual Assault Referral Centre Mr. Pablo M Rodriguez, Volunteer Research Assistant, St Mary's SARC Dr. Rabiya Majeed-Ariss, Research Associate, St Mary's SARC Dr. Carboning Militia Clinical Director St Mary's SARC

Dr. Catherine White, Clinical Director, St Mary's SARC

Background

- 2% of people in the UK have a learning disability (Mencap, 2018)
- Rates of sexual assault are known to be greater in people with learning disabilities (PwLD) than those without but there is great disparity in the reported figures, this is due to inconsistencies in how.
 - Learning disability is defined
 - Sexual assault is defined
 - The study population is sampled

Research Question

What is the prevalence of learning disabilities amongst adult clients attending Saint Marys SARC for a forensic medical examination?

- 1. What are the demographics of clients' with learning disabilities as compared to clients without?
- 2. Are there similarities/differences in the medical history of clients with learning disabilities as compared to clients without?
- 3. Are there similarities/differences in the context of the sexual assault for clients with learning disabilities as compared to clients without?

Methods

All adult clients attending Saint Marys SARC over ten months (June 2017 - March 2018) completed the validated Learning Disability Screening Questionnaire (McKenzie & Paxon, 2006).

Results

Included adult clients attending Saint Marys SARC over ten months (June 2017 - March 2018).

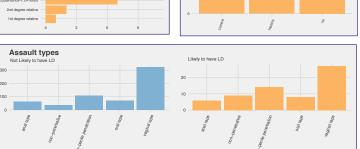
57 adults did not complete the LDSQ for various reasons:

- Did not meet inclusion criteria e.g. had dementia or interpreter
- Professional judgement e.g. client too upset or tired
- Client declined





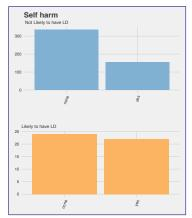


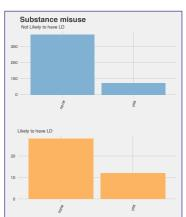


All eligible clients completed the validated Learning Disability Screening Questionnaire (McKenzie & Paxon, 2006).

That is a prevalence of 8.7% as compared to the national prevalence of 2%

		All clients		Clients without a learning disability		Clients with a learning disability	
Demographic characteristic		N=610	% of group	N=505	% of group	N=48	% of group
Age (group)	18 - 25 26 - 35 36 - 55 55+	327 176 97 10	53.7% 28.5% 15.9% 1.6%	279 145 74 7	55.2% 28.7% 14.6% 1.3%	25 12 10 1	52.0% 25% 20.8% 2.0%
Gender	Female Male	572 38	93.7% 6.2%	474 31	93.8% 6.1%	44 4	91.6% 8.3%
Ethnicity	White British Other	527 83	86.3% 13.7%	439 66	86.9% 13.1%	44 4	91.6% 8.3%





Implications

This work allows:

- Definitive prevalence figure for people with learning disabilities that report acute sexual assault
- Comment on whether people with learning disabilities require